

Ski-Doo, what's new for MY23

#1

Launch of REV Gen5 must have accessories:

- 163 SKUs available at launch (63 New + 100 from REV Gen4)
- Next level integration
- Reduced installation time
- New innovations on core offer



#2

#3

Launch of Neo & Youth accessories

- Reuse of existing Gen4 product
- Accessories to fit rider needs
- Cover the basics for Youth







63 New REV Gen5 Accessories





REV Gen5 Trail: 24 SKUs

Bumpers and	Adventure Rear Bumpers – multiple lenghts and colors	
Protection	Full Body Skid Plate – Black	
	Full Body Skid Plate – Neo Yellow	
	Windshield Side Deflectors	
Wind Protection	Low Windshield	
	Medium Windshield	
LED Limbto	Auxiliary LED Wide Light	
LED Lights	Auxiliary Hi Beam	
Cargo	Glovebox extension / GPS support	
Misc.	Ice Scratcher	
Covers	Ride On Cover (ROC) System	
	Ride On Cover (ROC) System	
	Ride On Cover (ROC) System	

Common: 11 new SKUs

	XC Cast front Bumper	
Bumpers	Adventure Front Plate – multiple colors	
Handlebar	Handlebar Muffs	
Seats	Driver seat	
	LinQ Passenger Seat - Sport	
	LinQ 1 + 1 Rack	
LinQ accessories and storage	Cellphone Holder	
	LinQ Urban Bag	
	E-LinQ	
	LinQ Protective Decal Kit	
Electronics	USB intelligent Power Outlet Kit	
	Rewind Starter Kit	

LinQ accessories are compatible with REV Gen5

REV Gen5 Deep Snow: 22 SKUs

Adventure Rear Bumpers - multiple lengths and colors	
Hitch Rear Bumper For Short Tunnel - 146"	
Hitch Rear Bumper For Short Tunnel - 154"	
Hitch Rear Bumper For Short Tunnel - 165"	
Hitch Rear Bumper For Short Tunnel - 175"	
Skid Plate – Black	
Skid Plate – Catalyst Grey	
Skid Plate – Yellow	
Skid plate - Manta Green	
Powder Deflector	
Low Windshield	
Auxiliary LED Light	
Glovebox extension / GPS support	
tMotion Adjustable Limiter Strap	
tMotion Rigid Arm	
Ride On Cover (ROC) System	

1





Existing HD bumper

 Provides mounting points and internal structure to the adventure front plates.



Adventure front plates

- Hybrid between a skid plate and a bumper adding protection to the front of the vehicle.
- Available in 4 colors.
- REV gen5 & REV Gen4 wide compatible.

XC cast front bumper

- Compatible with or without adventure front plates to adding robust protection.
- Rev Gen5 & REV Gen4 compatible.

XC Cast Front Bumper

Competitive Edge

Modular and robust front bumper for added protection. Also compatible with Neo and REV Gen4 platforms.

Features & Descriptions

- Add extra protection and attitude with this bumper.
- Lightweight cast aluminum heat treated construction.
- Works with or without the Adventure Front Plate.
- Works with all skid plates.

Objections



SKU: 860202327

Fits On: REV Gen5, Neo, REV Gen4 (except Skandic and

Tundra)

Adventure Front Plate

Competitive Edge

Modular Adventure Front Plate made of stacked lightweight aluminum plates for added toughness and creates a unique visual impact for your own protection.

Features & Descriptions

- Between a bumper and a skid plate.
- Made lightweight aluminum plates.
- Adds a visual impact and extra protection.
- Requires Heavy-Duty Front Bumper.
- Required for Full Wrap-Around Front Bumpers installation. Replace 860201881 front plate.

Objections

Color	SKU	Superseed
Manta Green	860202563	860201881
Black	860202328	860201881
Neo Yellow	860202411	860201881
Spartan Red	860202410	860201881



SKU: See table

Fits On: REV Gen5, Neo, REV Gen4 wide (except Skandic and Tundra)

Rear Bumpers

165 / 175 Short

137 / 146 Short



Adventure rear bumpers 400 mm

- Compatible with short and regular tunnels.
- · Adds reinforcement to the tunnel.
- Available in 4 colors (coloration on the two sides plus rear tube section)
- Reduced PDI time and complexity (no need to drill the tunnel anymore)
- REV Gen5 & REV Gen4 compatible



Adventure Rear Bumper

Competitive Edge

Redesigned bumper to match the REV Gen5 look. Made of lightweight aluminum for added strength and creates a unique visual impact for your own protection. Easier to install with its premarked chassis.

Features & Descriptions

- Stunning style that matches the Adventure Front Plate.
- Constructed with a combination of lightweight extruded and heat-treated cast aluminum for strength - like the XC Cast Bumper.
- 3500 mm and up are compatible with LinQ Snowboard/Ski Rack.

40011	CIZII
129"	SKU
Black / Black	860202412
Neo Yellow	860202396
Spartan Red	860202540
137" & 146"	SKU
Black / Black	860202397
Neo Yellow	860202398
Spartan Red	860202539
146" and 154"	SKU
Black / Black	860202400
Manta Green	860202560
Neo Yellow	860202401
Spartan Red	860202543
154" and 165"	SKU
Black / Black	860202340
Manta Green	860202561
Neo Yellow	860202402
Spartan Red	860202542
165" and 176"	SKU
Black / Black	860202403
Manta Green	860202562
Neo Yellow	860202404
Spartan Red	860202541
NEO Yellow/Black	860202224



SKU: see table

Fits On: REV Gen5, Neo, REV Gen4

Skid Plates



REV Gen5 Trail

REV Gen5 Deep Snow



Skid plates

- · Compatible with all bumpers.
- No disassembly required for installation.
- For Deep Snow: narrower skid plate and good compromise between flotation and manoeuvrability.



Skid Plate

Competitive Edge

Made from an injection molded process, the Skid Plate provides better definition, a perfect fit and a significant reduced installation time.

Features & Descriptions

- Narrower than a Full Body, but wider than an Extreme skid plate in size - good blend of protection and agility.
- Injection molded process provides perfect fit and easier installation with a clean look. Smooth surfaces also reduce drag.
- 4 mm thick high impact resistance polypropylene for durability.
- Attachment kit included.
- Chassis is premarked for easy installation
- Non brandet

Objections

Color Skid Plate	SKU
Black	860202417
Catalyst Grey	860202603
Yellow	860202418
Manta Green	860202423



SKU: see table

Fits On: REV Gen5 (Deep Snow)

Full Body Skid Plate

Competitive Edge

Made from an injection molded process, the Skid Plate provides better definition, a perfect fit and a significant reduced installation time.

Features & Descriptions

- Injection molded process delivers clean lines, a perfect fit and easier installation.
- Smooth surfaces reduce drag.
- 4 mm thick high impact resistance polypropylene for durability.
- Attachment kit included.
- Chassis is premarked for easy installation
- Non brandet

Objections

Color Full Body Skid Plate	SKU
Black	860202420
Neo Yellow	860202421



SKU: See table

Full Body Skid Plate

Competitive Edge

New color for REV Gen4.

Made from an injection molded process, the Full Body Skid Plate provides better definition, a perfect fit and an easy installation.

Features & Descriptions

- Injection molded process delivers clean lines, a perfect fit and easier installation.
- Smooth surfaces reduce drag.
- 4 mm thick high impact resistance polypropylene for durability.
- Attachment kit included.
- Chassis is premarked for easy installation.

Objections



SKU: 860202604

Fits On: REV Gen4 (Narrow)





Auxiliary LED Wide Light

- Provides additional light in front of the vehicle.
- +2000 Lumens (stock light 4000).
- Wide beam pattern covering the dark zone in front of the vehicle.
- Custom design with automotive grade LED.

Auxiliary HI Beam

- Wider and lower than the stock Hi Beam.
- · Mounts to the top grill.
- Reusing of the HI beam premium LUX module.
- Connects to the hi beam switch of the vehicle.

Auxiliary LED Wide Light

Competitive Edge

Better visibility on the side on the unit allows to see wider on the trail. Complete stock lighting with a next level integration and nice look.

Features & Descriptions

- Integrated design for factory look.
- LED lights add 2,000 additional lumens in an intense, super-wide foglight-type pattern.
- Covers the dark zone directly in front of the vehicle and to the sides.
- Easy to install with a simple plug-andplay hook-up.
- Always on, no switch.

Objections

Why should I add a wide light if I have HI beam? Wide beam is wider than the stock HI beam, it will give you a better visibility.



SKU: 860202428

Auxiliary HI Beam

Competitive Edge

Located lower than stock HI beam, increase the output of the stock high beams of your sled. Light covers mid range and wider for great night visibility and security.

Features & Descriptions

- LED lamps add 2,752 additional lumens of Hi-Beam light wider and lower than the stock Hi-Beam.
- Easily to install in the nose with a simple plug-and-play hook-up.
- Operates with in tandem with the stock Hi-Beam switch.
- Lower retail price than current offering.

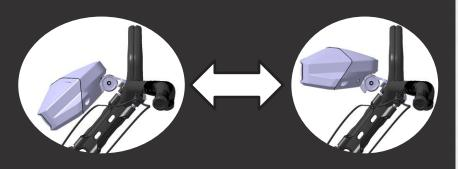
Objections

Why should I add HI beam if I have stock HI beam? HI beam is lower than stock HI beam, so you can see further. Operates with the HI beam switch.



SKU: 860202430

Auxiliary LED Light



- Premium hi beam module.
- +1000 lumens.
- Collapsible feature to get the light out of the way and protect the light in case of roll over.
- Switch is integrated to the mechanisms, so when it's collapse down the light automatically shuts off.
- Connect to the hi beam of the vehicle, no additional switch.
- Angle adjustment is possible.
- Compatible for REV Gen5 & REV Gen4



Auxiliary LED Light

Competitive Edge

New innovative riser light. Easy to operate with a fold down mechanism. Perfect for the extend few hours on the snow.

Objections

Is it robust enough for roll over?

Yes, fully tested in harsh condition and it's protected when collapsed.

Features & Descriptions

- Riser mounted adjustable auxiliary light for deep snow sleds.
- Provides 1375 extra lumens of light.
- Weighs 540 grams.
- Flips up when needed and folds down out of the way when not in use to avoid damage.
- Integrated switch automatically shuts light off when folded down.
- Operates with the high beam switch.
- Compatible with only ultra-low windshield on Rev Gen4.
- Compatible with Tall and Short Riser.
- Required Harness (515179306) on REV Gen4 Summit and Freeride.



SKU: 860202429

Fits On: REV Gen5 (Deep Snow), Summit Neo, REV Gen4

Summit and Freeride

Auxiliary LED Light Harness

Competitive Edge

Objections

Image

Features & Descriptions

 Required for Auxiliary LED Light 860202429 use on REV GEN4 Summit and Freeride.

SKU: 515179306

Fits On: REV Gen4 (Summit and Freeride)



E-LinQ & USB plug strategy



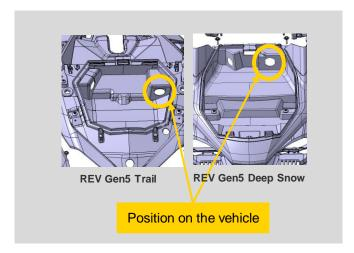
USB intelligent Power outlet

- Modernization of the USB plug by adding intelligent feature to control the electrical output. USB C + USB A.
- REV Gen5 & REV Gen4 compatible.



E-LinQ

- 1 SKU that fits all REV Gen5 and REV Gen4 vehicles.
- · Simpler concept to reduce the cost.
- Reduce the PDI by having a pop out cap, no drilling anymore.
- Closer to the DESS key improve design.
- Works with REV Gen5 Trail & REV Gen5 Deep Snow models.





E-LinQ

Competitive Edge

Our E LinQ accessory combines the DESS and accessory cords into one easy and quick magnetic connection that self-locates. The Ski-Doo E LinQ frees you up to enjoy every minute on the deep snow and the trails.

Objections

Which usage can we do with deep snow riding?

Compatible with heated googles, some hard core riders might not want this.

What's different from previous? Smaller, stock unit ready to receive eLinQ, reduce retail price.

Features & Descriptions

- Combines both DESS cord and heated visor/accessory cord into one.
- Converts standard DESS cord into a powered cord.
- Easy and quick magnetic connection that self locates.
- Reduces chances of a broken connector.
- Increases freedom of movement with less cords.
- Works with any electric helmet and 12V heated visor.
- Maintains power connection 100% of the time.
- Compatible with Deep Snow and Trail models.



SKU: 860202354

Fits On: REV Gen5

USB intelligent Power Outlet Kit

Competitive Edge

Objections

Features & Descriptions

- Power all your electronics with this easy to mount USB plug.
- Provides 1 USB A (QC3.0) and 1 USB C (PD) plugs.
- Power rate: 36 watts.
- Intelligent USB charger for a quick charge when battery is low.
- Installs inside storage compartment.
- Includes wiring harness for installation on REV Gen5 models.
- Requires Harness extension for cellphone holder and USB plug 515178153 for installation on REV Gen4 models.
- Not compatible with 7.8 in. wide LCD color display for REV Gen 4
- QC : quick charge PD : power delivery



SKU: 860202433

Fits On: REV Gen5, Neo, REV Gen4





Color	SKU
Low WS Trail	860202470
Medium WS Trail	860202471
Side Deflerctors Low Trail	860202469
Side Deflerctors Medium Trail	860202437
Powder Deflector	860202601
Low WS DS	860202602

Low Windshield

Competitive Edge

Add wind protection to enhance rider's comfort and visibility while maintaining a sporty look.

Features & Descriptions

- Low height -36 cm in length.
- Offers additional wind protection with integrated style.
- Injection molded for clarity.
- Requires windshield support.

Objections

Why do you offer two different windshields for Deep Snow and Trail models?

Ergonomic of front panels are different from Deep Snow and Trail models. Deep Snow is narrower.



SKU: 860202470

Low Windshield

Competitive Edge

Add wind protection to enhance rider's comfort and visibility while maintaining a sporty look. Compatible with the glovebox extension.

Features & Descriptions

- Low height 48 cm in length.
- Offers additional wind protection with integrated style.
- Compatible with Powder Deflector.

Objections

Why do you offer two different windshields for Deep Snow and Trail models?

Ergonomic of front panels are different from Deep Snow and Trail models. Deep Snow is narrower.



SKU: 860202602

Fits On: REV Gen5 (Deep Snow)

Medium Windshield

Competitive Edge

Add wind protection to enhance rider's comfort and visibility. Offers a better wind protection for longer rides or colder days.


Features & Descriptions

- Medium height 43 cm in length.
- Offers additionnal wind protection with integrated style.
- Injection molded for clarity.
- Compatible with Windshield-Mount Mirrors.
- Complete kit includes windshield, side deflectors, windshield support & hardware.

Objections

Why do you offer two different windshields for Deep Snow and Trail models?

Ergonomic of front panels are different from Deep Snow and Trail models. Deep Snow is narrower.



SKU: 860202471

Windshield Side Deflectors

Competitive Edge

Superior wind protection to enhance rider's comfort and visibility. Compatible with low windshield.

Features & Descriptions

 Added wind protection for use with low height windshield.

Objections



SKU: 860202469

Superseed SKU: 860201449

Windshield Side Deflectors

Competitive Edge

Superior wind protection to enhance rider's comfort and visibility. Compatible with medium windshield.

Features & Descriptions

 Added wind protection that works with windshield mounted mirrors also - Used with Medium height windshield.

Objections

Image

SKU: 860202437

Superseed SKU: 860201256

Powder Deflector

Competitive Edge

Enhance rider's comfort and visibility. Also used as a windshield support on REV Gen5 Deep Snow models.

Features & Descriptions

- Deflects snow to the sides and away from the rider's face.
- Compatible with Low Windshield.

Objections

Image

SKU: 860202601

Superseed SKU: 860200603

Fits On: REV Gen5 (Deep Snow)

Cellphone holder & Glovebox extension



Cellphone holder

- Improve way to attach the cellphone to the glove box extension doors.
- Sealed construction with a better fit and finish.
- Not dependant of the glovebox door anymore (Can be reused on other brands).
- Compatible for REV Gen5 & REV Gen4



REV Gen 5 Trail

REV Gen 5 Deep Snow



Glovebox extension

- Specific SKUs are required for each segment.
- Ergonomic of front panels are different from Deep Snow and Trail models.

Trail Glovebox extension / GPS support

Competitive Edge

Maximize your storage capacity in a convenient place.

Features & Descriptions

- Increases storage by an additional 5liters capacity.
- Door allows for perfect positionning and mounting of GPS or new cellphone holder
- Increase stock storage compartment cover.
- Can be used with or without windshield.
- Ready to receive Cellphone Holder 860202373.

Objections

Why do you offer two different glovebox extension for Deep Snow and Trail models?
Ergonomic of front panels are different from Deep Snow and Trail models. Deep Snow glovebox body is different



SKU: 860202436

DS Glovebox extension / GPS support

Competitive Edge

Maximize your storage capacity in a convenient place.

Features & Descriptions

- Increases storage by an additional 6liter (1.6 US gallon) capacity.
- Door allows for perfect positionning and mounting of GPS.
- Increase stock storage compartment cover.
- Can be used with or without windshield.
- Ready to receive Cellphone Holder 860202373.

Objections

Why do you offer two different glovebox extension for Deep Snow and Trail models? Ergonomic of front panels are different from Deep Snow and Trail models. Trail glovebox body is defferent.



SKU: 860202501

Fits On: REV Gen5 (Deep Snow)

Cellphone Holder

Competitive Edge

Perfect solution to easily access your cellphone and keep it charged.. Features a heated element to keep your battery and enough space for your charging wires.

Objections

Can it be installed without the glovebox extension? It's a standalone, but you need the glovebox to install it.

Features & Descriptions

- New design is independent of the Glove Box Extension door.
- Water resistant door allows for perfect phone positioning.
- Heating element preserves cell phone battery longer.
- Features capacitive and resistive touch screen technology.
- USB Intelligent Power Outlet is included for charging. Works with almost all charger wires.
- Fits all cellphones within 185 mm x 85 mm x 15 mm dimensions. Spring system in back plate automatically adjusts for thickness.
- Can be used with or without windshield.
- Requires Glovebox Extension (860202436, 860202501) depending on the vehicle.



SKU: 860202372

Fits On: REV Gen5

Harness extension for cellphone holder and USB plug

Competitive Edge

Objections

Image

Features & Descriptions

 Required for Cellphone holder 860202372 and USB intelligent Power Outlet Kit 860202433 when installed on Rev Gen4 models.

SKU: 515178153

Fits On: Neo, REV Gen4



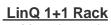


LinQ 1+1 System

Focus Category



- Increase the penetration rate by having a more affordable option.
- Current 1+1 touring version will remain available and fits REV Gen5.
- Can be locked using the LinQ lock.



- Mounting rack to install the passenger seat
- To be used also to add an additional LinQ position (position 0) while the passenger seat is off.

New 1+1 Seat Value Proposition

- Sportier configuration and more customization
- Enables a new LinQ position 0
- · Increase of sales for LinQ accessories
- REV Gen5 & REV Gen4 compatible

*Also compatible on Deep Snow



- Stock seat on 2 stroke models (customer no longer needs to repurchase another driver seat)
- Only required to change driver seats on Summit & Freeride models.



Positioning of the Sport 1+1 Seat vs Current





- Deluxe touring seat for ultimate comfort
- For frequent 2up riding
- Heated passenger hand grips can be installed

LinQ Passenger Seat - Sport

Competitive Edge

New sport seat with sleek design. Toolless and quick installation with the LinQ system. New option at a lower retail price for customer who sometimes rides with a passenger.

Features & Descriptions

- The ultimate modular seating solution.
- Quickly changes from riding solo to riding with a passenger.
- Provides comfortable, ergonomically correct positions for both driver and passenger.
- Easy tool-less clip in attachment with the LinQ system.
- Compatible with LinQ Lock.
- Requires LinQ 1+1 rack 860202414 for installation.

Objections

Is the existing Touring option is available on REV Gen5?

Yes, it will fit on the REV Gen5 platform.

Will it retrofit REV Gen4? Yes, it will fit on the REV Gen4 platform.

Is it possible to add heated muffs and heated seat?
No, but available on Touring - that also fit REV Gen5.



SKU: 860202325

Fits On: REV Gen5, Neo, REV Gen4 16" (except Grand Touring and Tundra)

LinQ 1 + 1 Rack

Competitive Edge

Required for LinQ Passenger Seat installation. Allows additional LinQ positioning. Maintain a nice look even without the passenger seat.

Features & Descriptions

- Required for LinQ Sport Passenger Seat use.
- Great looks with or without the passenger seat mounted.
- Provides an additionnal LinQ position (for soft accessories only) when passenger seat isn't in use.
- Made of lightweight die cast aluminum.

Objections

Will it fit with all LinQ accessories?

It's a 400 mm LinQ attach, so all LinQ accessories can be installed on this position. We recommend soft bags for safety issues.

How is it installed?

It's a fixed rack that you can leave on the unit even without the passenger seat.
But can be easily removed.



SKU: 860202414

Fits On: REV Gen5, Neo, REV Gen4 16" (except Grand

Touring and Tundra)

Driver Seat

Competitive Edge

Required for the LinQ Passenger Seat - Sport. Offers a better ergonomic for riding with a passenger.

Features & Descriptions

- Longer, wider and flatter design provides more hip support.
- Modular design allows easy installation of LinQ passenger seat and backrest.
- Seat mounting posts included.

Objections

Why do I need to purchase another seat?

You need this seat only for installation of the LinQ Passenger Seat on Deep Snow models.

Will it be heated? It's not heated.



SKU: 860202523

Superseed SKU: 860201551

Fits On: REV Gen5, Neo, REV Gen4 16" (except Grand

Touring)



Handlebar Muffs



- Big transparent window to increase the visibility on the comodo with yellow liner inside.
- Bigger opening and optimized the shape to not activate the kill switch.
- REV Gen5 & REV Gen4 compatible.



Handlebar Muffs

Competitive Edge

Redesigned handlebar muffs packed with new features for extreme cold protection. Enhance rider's comfort for long ride.

Features & Descriptions

- Ultra warm muffs with faux-fur liner for extreme cold conditions.
- Thermoformed construction allows muffs to keep their shape and provides more space for hand movement.
- Robust attachment system with magnetic opening and closure.
- Easy to install and remove with gloves on.
- Large transparent section allows visibility of control switches.

Objections

Why is it more expensive? It offers more features, such as the magnetic opening and closure and a wider window. New semi rigid design to maintain the shape of the muffs and easy storage

Will the attachment system be more reliable?

The redesigned attachment system, the handlebar pin, is more robust.



SKU: 860202207

Fits On: REV Gen5, Neo, REV Gen4, (except GT 2016 and

up)

LinQ Urban Bag

Competitive Edge

Hybrid bag between a backpack and a storage bag that can be installed on your sled with the LinQ system. The bag is reversible, making it possible to hide the anchors of the LinQ system.

Objections

Is it conceived for winter condition?

weatherproof, sealed, roll-top design perfect for water resistant.

Features & Descriptions

- Versatile LinQ storage solution with up to 40 L of added storage.
- Heavy-duty construction with high-quality zippers and water-resistant outer shell.
- Easy-access large roll-top opening.
 Reversible integrated flap with water-resistant storage.
- Integrated vehicle key holder.
- Waterproof removable liner with integrated pocket and laptop storage.
- Backpack Option includes adjustable, removable shoulder system, ergofitted back padding and lightweight shoulder system design.



SKU: 219401026

Fits On: REV Gen5, Neo, REV Gen4

Rail Ice Scratcher



Ice scratcher trail

- 1 SKU fits all.
- Captive area on the rail allows to reduce the amount of SKU required for different configuration.
- Proven position for cooling and lubrification of the slides.
- Same spring than Deep Snow version introduced earlier.
- · Replaceable tips.
- REV Gen5 & REV Gen4 compatible.



Ice Scratcher

Competitive Edge

Rail mounted ice scratcher with a small and discreet design. More convenient to use and to install.

Features & Descriptions

- Provides additional cooling in hard and icy conditions.
- Double coil allows use in reverse without damage.
- Small and discreet, can be stored along the rail when not in use.

Objections

Why can you make one SKU fits all?

We have a new bracket /fixation point on all sleds that is not dependent on suspension.

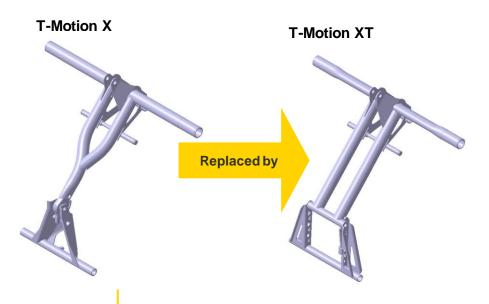


SKU: 860202330

Fits On: REV Gen5 (Trail), Neo, REV Gen4

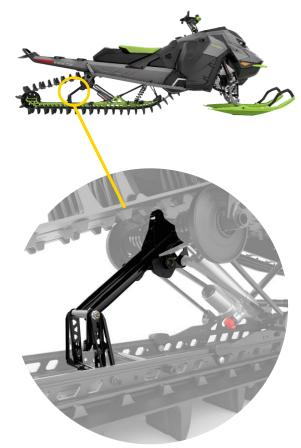
REV Gen5 Deep Snow

T-Motion XT Kit



T-Motion XT

 Takeover from Expert package to convert a T-motion X suspension T-Motion XT.



tMotion rigid arm

Competitive Edge


Allows you to make technical manoeuvres for advance riders.

Features & Descriptions

- Convert a t-Motion X to a fixed arm t-Motion XT suspension.
- Fixed rear arm for technical riding in steep terrain.
- Improves side hilling performance.
- More precise and predictable while sacrificing some ease and agility

Objections

Is it a stock feature? Stock on Expert package, available as accessory for other package



SKU: 860202413

Fits On: REV Gen5 (Deep Snow)

tMotion Adjustable Limiter Strap

Competitive Edge

Quickly change limiter strap length by flipping a lever, to tune ride and handling to snow conditions and terrain.

Objections

Features & Descriptions

- Quickly change limiter strap length by flipping a lever, to tune ride and handling to snow conditions and terrain.
- Shortening keeps the front end lower and improves track approach angle.
- Longer increases transfer and lifts the front end higher.
- Adjustment is equivalent to 2 holes on a conventional strap (34 mm).
- Slim, non-intrusive design.
- 2 initial settings to choose from: holes 3 to 5 or 2 to 4 (compared to conventional strap hole positions).
- US patent 9022156.



SKU: 860202439

Fits On: REV Gen5 (Deep Snow)

Rewind Starter Kit

Competitive Edge

Perfect to let you start your engine in extreme cold conditions.

Features & Descriptions

- Complete rewind kit for those wanting extra security.
- Note: Rewind handle locates behind panel; instant handle access requires different side panel.



SKU: 860202533

Fits On: REV Gen5

Ride On Cover (ROC) System

Competitive Edge

Easy handlebar and footrest access for moving sled while covered. Ride on or off a trailer or sled deck while covered. More convenient to install the cover on the ground instead of the bed truck.

Features & Descriptions

- Ride On Cover (ROC) System fits sleds from 3000 to 4100.
- Quick release buckles for easy, gloves on operation.
- Updated Rear clip for easier installation and removal.
- Easy handlebar access for moving sled while covered.
- Ride on or off a trailer or sled deck while covered.
- Added protection while transporting sleds.

Fits on	SKU
REV Gen5 (Deep Snow) Freeride, Summit, Summit Expert, REV Gen4 Summit SP, Summit X (up to 175"), Summit X with Expert package, Freeride 154" / 165"	860202550
REV Gen5 (Trail), REV Gen4 MXZ, Renegade, Backcountry or Freeride 137 / 146 with 1 + 1 Seat and Backrest, Grand Touring Sport, Expedition Sport	860202551
REV Gen5 (Trail), REV Gen4 Renegade Enduro	860202548
REV Gen5 (Trail), REV Gen4 MXZ TNT, MXZ X, MXZ X-RS, Renegade Sport, Renegade Adrenaline, Renegade X, Renegade X-RS, Freeride 137" / 146", Backcountry, Backcountry X, Backcountry X-RS	860202546
REV Gen4 (Wide) 1-up with Wrap- Around Bumper	860202608
REV Gen4 (Wide) with 2-up with Wrap-Around Bumper	860202609



EQUIVALENT CONFIGURATION AND POSSIBLE OPTIONS

WHICH COVER BEST FITS YOUR SLED?

DI ATENDMS AND STOCK MODELS

SEAT (SHORT 2 + 3)
SEAT (SHORT 2 + 3)
SEAT (SHORT 3 + 4)
SEAT (SHORT 3 + 4)
SEAT (SHORT SEAS SEER RACK AND DISTRICT DIST

SKU

PLATFORMS AND S	STOCK MODELS	-	1	2	80	+	PA	P	NC	3	2	Σ	至	Œ	3	Σ	至	£	0	=	М	3	SKU
RIDE-ON-C	OVER SYSTEM WITH RAP-CLIP																						
REV GENS (DEEP SNOW)	Summit (SP, Expert, EDGE, X) Freeride	٠							٠		٠												860202550
REV GEN5 (TRAIL)	MXZ [blizzard, X-RS], Renegade [Adrenaline, X, X-RS], Renegate [Adrenaline, Sport, X, X-RS]								٠														860202546
	With medium windshield accessory											•					٠		٠				860202548
	With 1+1 seat accessory			•		•							•		•				٠				860202551
REV GEN4 16" NEO	Summit [Neo]	•				•			•								٠	•	٠				860201884
	Summit & Freeride with medium or high wind shield accessory												٠				٠		٠				860201885
	MXZ (Sport, Blizzard, X-RS, NEO), Backcountry (Sport, Standard, X, X-RS)																						860202546
REV GEN4 16"	Renegate [Enduro]											•					•	•	٠				860202548
	MXZ, Renegade, Backcountry, with high or ultra high windshields accessory														٠								860202552
	Expedition (Sport), Grand Touring (Sport)			•		•						•	٠						•				860202551
	Grand Touring (Limited)			٠											٠				٠	٠			860201887
	lup with wrap around bumper												•		٠		٠		•		•		860202608
	2up with wrap around bumper			•		•		•				•	•						٠		•		860202609
REV GEN4 LTS 16"	Tundra (LT & Sport)					•							•		•						•		860202173
REV GEN4 20"	Expedition (LE, SE)	Г				Г	•					•	•			•	٠	•	٠		٠	•	860201972
	Expedition Xtreme								٠								٠				•		860201973
REV GEN4 LTS 20" & 24"	Skandic Sport																				•	•	860201973
REV GEN4 24"	Expedition [SWT]				•		•						•		•			•			•	•	860202200









More than 100 SKUs will fit from actual Gen4 accessories.

Retrofittable Sway Bar

Competitive Edge

Add stability especially for aggressive rider.

Features & Descriptions

 Kit gives riders the benefits of a sway bar stability trails.

Objections

Is it quick disconnect? Not for Neo platform, quick disconnect is only available on crossover models.



SKU: 860202206

Fits On: Neo

Rear Suspension Coil


Competitive Edge

Stiffer spring for out growing riders or when adding a passenger.

Features & Descriptions

 Higher capacity springs for use with passengers or larger riders.

Objections



SKU: 860202457

Fits On: Neo

Shock Upgrade Kit

Competitive Edge

Allows you to upgrade to premium shocks from Neo Plus.

Features & Descriptions

- Premium front shock upgrade for base Neo model.
- KYB 36mm high pressure gas shock absorber.
- Spring preload adjustment.
- Reverse mounting (body up) to minimize unsprung weight.

Objections



SKU: 860202210

Fits On: Neo Base

Tunnel protector

Competitive Edge

Never compromise on your preferred destinations when you equip your sled with our snowmobile Tunnel Protector. Made of aluminum, it's extra protection and insurance for the studded tracks

Features & Descriptions

- Used on vehicles equipped with front tunnel protector to provide the additional protection required with studded tracks.
- Made of aluminum.

Objections



SKU: 860202212

Fits On: Neo 3000 mm



Youth Line Up: cover the basics

- Windshield
- Cover
- Carbides
- Handguards
- Mirrors
- Rear wheel kit
- HD spring kit



Low Windshield

Competitive Edge

Add wind protection to enhance rider's comfort and visibility while maintaining a sporty look.

Features & Descriptions

- Low height 36 cm in length.
- Offers protection with integrated style.
- Thermoformed molded for clarity.

Objections



SKU: 860202570

Cover for Youth

Competitive Edge

Traditional cover for storage purpose.

Features & Descriptions

- Cover fits Youth model sleds.
 Quick release buckles for easy, gloved-hand operation.
- RAP clip intuitively connects to the tunnel for easy installation.
- Added protection while transporting sleds.

Objections

Is it ROC?

No, it's a traditional cover.

Image

SKU: 860202553

Carbides

Competitive Edge

Features & Descriptions

- 7/16" flat top runner with 4" of 60 degree turning carbide.
- Sold in pairs.

Objections

Image

SKU: 860202555



Heavy-Duty Spring Kit

Competitive Edge

Perfect for out growing kids or larger riders.

Features & Descriptions

- Higher capacity springs for larger riders.
- Maintain handling and comfort as riders grow.

Objections

Image

SKU: 860202629

Rear Wheel Kit


Competitive Edge

Allows usage on low snow conditions.

Features & Descriptions

- Additional wheels for the rear suspension for low snow conditions.
- Includes wheels and mounts.

Objections



SKU: 860202628/860202610

Fits On: Youth 120 / Youth 200

A BRP EXCLUSIVE, LING IS A TOOL-LESS SYSTEM FOR NEAR-INSTANT INSTALLATION OF ACCESSORIES.

- LinQ accessories to transform your machine to fit the moment.
- . No tools needed: quickly install and remove accessories by hand.
- Stylish, fully integrated solution to your cargo needs.
- Sturdy mounting system that holds up in every terrain.







860202354



Ling CARGO BOX - 40 L

Ling SR21 TUNNEL BAG

Ling SPORT BAG

LinQ URBAN BAG

LinQ TOOL BOX 715008111

Ling SADDLEBAGS

UNIVERSAL Lino RACK

860202442

860202447

219401026

860200624

860202208





LinQ1+1SEAT SYSTEM



Summary of REV Gen 5 Retrocompatibility with REV Gen 4

LINQ

SEATS

HANGUARDS & HANDLEBAR ACCESSORIES

RISERS

FRONT & REAR BUMPERS

ICE SCRATCHERS

SKIS & CARBIDES



Although the focus will be on the new REV Gen 5 for MY23, it repesents only represents 33% of the entire Skidoo fleet.

Great selling opportunities still on REV Gen 4 & utility current portfolio!



CLUB PRP 2023

ski-doo. Lynx. can-am.